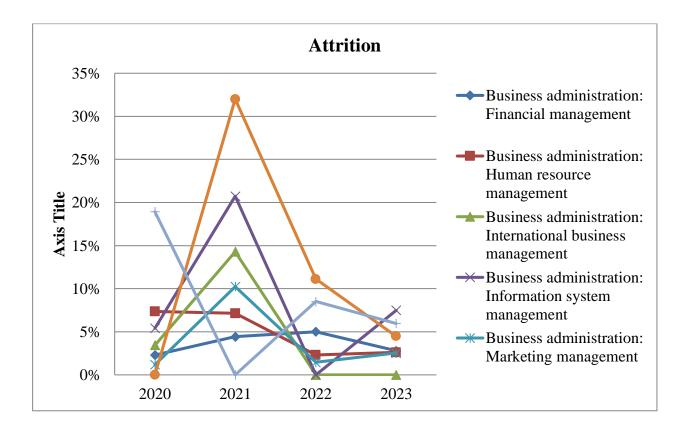
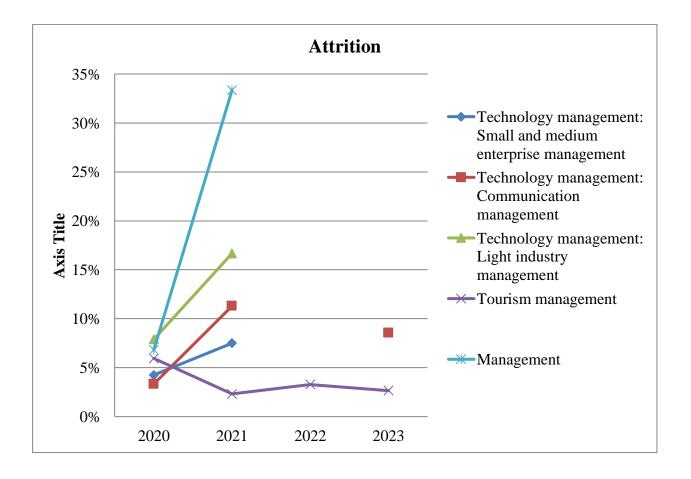
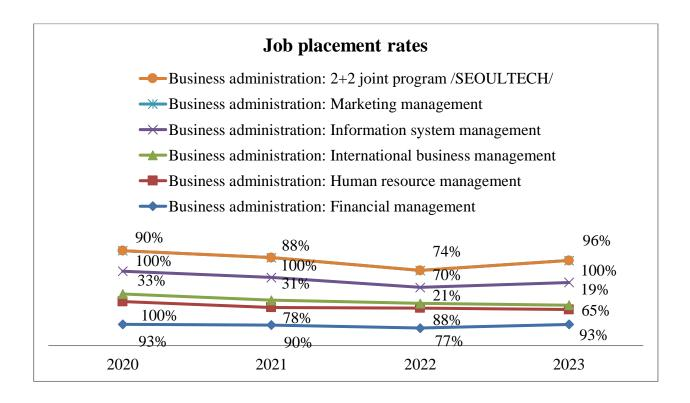
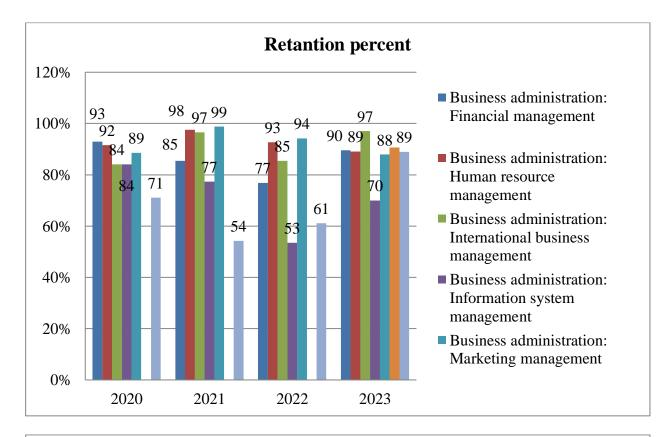
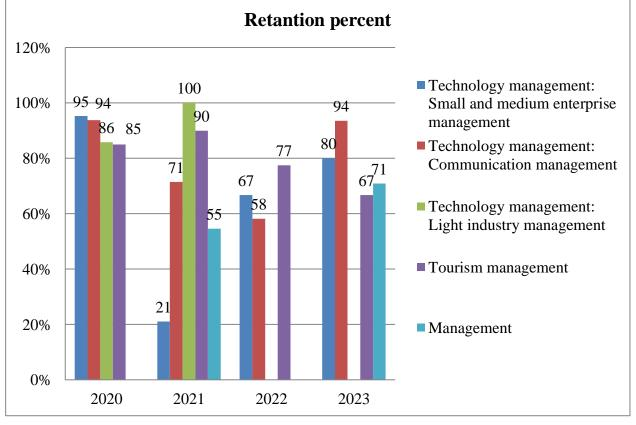
Performance	2020		2021		2022		2023	
Enrollment and graduation of program	Enrolled	Graduated	Enrolled	Graduated	Enrolled	Graduated	Enrolled	Graduated
Business administration: Financial management	30	29	33	39	32	39	26	14
Business administration: Human resource management	30	16	34	27	36	16	31	26
Business administration: International business management	30	9	25	16		24		23
Business administration: Information system management	30	7	31	13		27		12
Business administration: Marketing management	29	20	40	32	32	39	17	25
Business administration: 2+2 joint program /SEOULTECH/					34		27	
Business administration	149*	32	25		39		35	
Technology management: Small and medium enterprise management		13	16	13		8		4
Technology management: Communication management	14	22	23	23		13		3
Technology management: Light industry management		13		13		1		3
Tourism management	22	15	19	15	8	7	50	6
Management	49*				24		4	
Industrial management					3		3	











	2020		2021		2022		2023	
Number of students	Planned number of students	Number of current students	Planned number of students	Number of current students	Planned number of students	Number of current students	Planned number of students	Number of current students
Business administration: Financial management	87	87	120	113	148	140	157	143
Business administration: Human resource management	68	68	104	98	134	130	124	115
Business administration: International business management	58	58	106	91	108	68	62	52
Business administration: Information system management	74	74	91	82	102	62	50	40
Business administration: Marketing management	86	85	127	127	145	137	141	118
Business administration: 2+2 joint program /SEOULTECH/			65	25	60	54	69	56
Business administration	243	243	147	142	48	47	72	67
TOTAL	616	615	760	678	745	638	675	591
Technology management: Small and medium enterprise management	47	47	54	40	32	22	23	13
Technology management: Communication management	60	60	69	62	53	43	45	35
Technology management: Light industry management	38	38	34	24	18	8	14	4
Tourism management	84	84	97	86	83	61	55	75
Management	44	44	34	24	30	24	47	21
Industrial management					10	3	10	3
TOTAL	273	273	288	236	226	161	194	151